8.12.2023

)]]

MR-EU1W1P monitoring relays



- Multifunctions monitoring relays (DC and AC voltage monitoring in 1-phase network, with adjustable thresholds)
- Minimum value monitoring with the histeresis mode
- Supply voltage = monitoring voltage
- Output: 1 CO (1 changeover contact)
- Cover modular, width 17,5 mm
- Direct mounting on 35 mm rail mount acc. to EN 60715
- Recognitions, certifications, directives: RoHS, (6

Output circuit - contact data		
Number and type of contacts		1 CO
Rated voltage		250 V AC
Max. breaking capacity	AC1	1 250 VA (5 A / 250 V AC)
Max. operating frequency		
at resistive load 100 VA		3 600 cycles/hour
at resistive load 1 000 VA		360 cycles/hour
Input circuit		
Supply voltage		= monitoring voltage
Rated voltage	AC	24, 230 V
•	DC	24 V
Must release voltage		determined by undervoltage detection (see measured circuit)
Operating range of supply voltage		0,751,2 Un
Rated power consumption	AC	230 V AC: 10,0 VA / 0,6 W
·	DC	24 V AC: 1,3 VA / 0,8 W 24 V DC: 0,6 W
Range of supply frequency	AC	4863 Hz
Duty cycle		100%
Measuring circuit • measured value		DC or AC sinus, 4863 Hz
measuring inputs		= supply voltage
 overload capacity switching thresholds hysteresis H 		AC: 230 V terminals E-F3
		AC: 24 V terminals E-F2
		DC: 24 V terminals E-F1
		≥ 1,2 U _n
		MIN: 0,751,15 Un MAX: 0,81,2 Un
		see printing on the unit
Insulation according to EN 60664-1		
Rated surge voltage		4 000 V 1,2 / 50 μs
Overvoltage category		III
Insulation pollution degree		2 if built-in: 3
General data		
Electrical life • resistive A	.C1	> 2 x 10 ⁵ 1 000 VA
Mechanical life (cycles)	.01	> 2 x 10 ⁷
Dimensions (L x W x H)		87 x 17,5 x 65 mm
Weight		72 g
Ambient temperature • stora	ae	-25+70 °C
(non-condensation and/or icing) • Opera	_	-25+55 °C
Cover protection category	3	IP 20 EN 60529
Relative humidity		1585%
Shock resistance		15 g 11 ms
Vibration resistance		0,35 mm DA 1055 Hz
Meassuring circuit data		
Functions		UNDER, WIN
		minimum value monitoring with the histeresis mode
Base accuracy		± 5% (calculated from the final range values)
Setting accuracy		± 5% (calculated from the final range values)
Repeatability		± 2%
Temperature influence		± 1% / °C
Recovery time		500 ms
LED indicator		green LED U ON - indication of supply voltage U
		red LEDs MIN and MAX ON/OFF - indication of failure •
		II LED D CALLOTE

 $\ensuremath{\mathbf{0}}$ Indication of relay status - according to the set threshold.

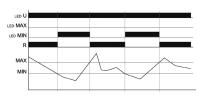


yellow LED R ON/OFF - output relay status

MR-EU1W1P monitoring relays


Functions

UNDER - Undervoltage monitoring.



When the supply voltage U is applied, the output relay R switches into on-position, if the measured voltage is beyond the MIN-value. When the measured voltage falls below the MIN-value, the output relay R switches into off-position. The output relay R switches into on-position again, if the voltage exceeds the MAX-value.


WIN - Voltage monitoring in windowfunction between MIN and MAX values.



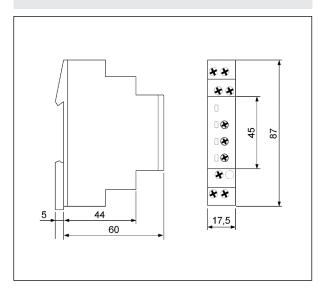
When the supply voltage U is applied, the output relay R switches into on-position, if the measured voltage is within the adjusted window. When the measured voltage left the window between MIN and MAX, the output relay R switches into off-position. The output relay R switches into on-position again, if the voltage re-enter the adjusted window.

 \boldsymbol{U} - supply voltage; \boldsymbol{R} - output state of the relay; $\boldsymbol{MIN},\,\boldsymbol{MAX}$ - relay status

Front panel description



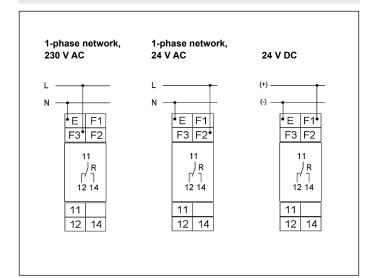
Dimensions



28.12.2023

MR-EU1W1P monitoring relays

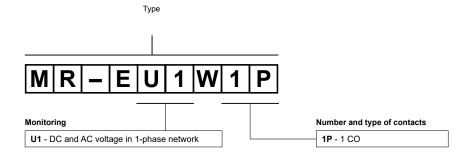
Connection diagrams



Mounting

Relays MR-EU1W1P are designed for direct mounting on 35 mm rail mount acc. to EN 60715. Operational position - any. Terminals - cross section of the connection cables: 1 x 0,5 ... 2,5 mm² with/without multicore cable end, 1 x 4 mm² without multicore cable end, 2 x 0,5 ... 1,5 mm² with/without multicore cable end, 2 x 2,5 mm² flexible without multicore cable end.

Ordering codes



Example of ordering code:

MR-EU1W1P

monitoring relay MR-EU1W1P, multifunction (relay perform 2 functions), cover - modular, width 17,5 mm, one changeover contact, rated monitoring voltages: AC - 230 V, 24 V; DC - 24 V

PRECAUTIONS:

1. Ensure that the parameters of the product described in its specification provide a safety margin for the appropriate operation of the device or system and never use the product in circumstances which exceed the parameters of the product. 2. Never touch any live parts of the device. 3. Ensure that the product has been connected correctly. An incorrect connection may cause malfunction, excessive heating or risk of fire. 4. In case of any risk of any serious material loss or death or injuries of humans or animals, the devices or systems shall be designed so to equip them with double safety system to guarantee their reliable operation.

